

Your door journey starts here

With a huge range of door styles, a bespoke colour palette, and glass range to choose from, you can create a personalised Safeguard door that is truly unique to your home

Choose your door style

Your front door is the first thing visitors will see. Cherry-pick your perfect design from a wide variety of traditional and contemporary styles. Use our online door-designer to create your new front door today at safeguardproducts.co.uk.

Choose your door colour

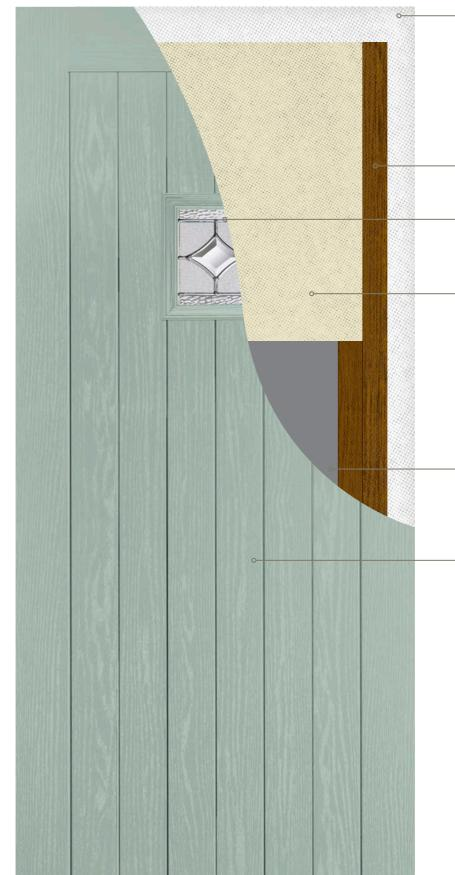
Let your imagination run wild with our collection of exclusive colours. Specially selected by our design team, there's a colour to suit every home.

Choose your glass design

Complement your new composite door with one of our decorative glass designs. Providing the finishing touch, there's a design to suit every property style - traditional, period, contemporary and modern.



Tried, tested and trusted



Water-resistant composites

Thanks to the water-resistant polymer composite rails, our doors will help keep water absorption away, this helps prevent a bowed door that could happen with solid timber core composite doors on the market.

Engineered wood

For improved stability.

Decorative glass

24mm Laminated glass units in both double and triple glazing for extra security and peace of mind

Foam filled core

The rising cost of energy bills and the impact on the environment means we all want to keep our consumption to a minimum. When compared to a solid timber core composite door (48mm) and a timber panelled door (44mm), calculations prove that our composite door is 50% more thermally efficient than the alternatives. *

Reinforced core

The reinforced central board gives you extra reassurance that your Safeguard door is both solid and secure.

Quality you expect

We have the best product in the market by far. Our superior GRP doors have a high impact resistant skin with a beautiful woodgrain finish which gives a Safeguard door an authentic and premium aesthetic.

^{*} Based on indicative calculations

Traditional Door Styles and Sidelights

Balmoral Solid Balmoral Solid Balmoral Caernarfon Rochester Leeds Edinburgh Richmond Page 20 Page 22 Page 22 Alnwick Solid Alnwick Bowes Hendon Berkeley Conwy Durham Page 24 Page 24 Page 24 Page 24 Page 24 Page 24 Page 26 Page 28

*Balmoral, Leeds, Edinburgh, Conwy, Bowes and Alnwick styles are also available as nxt-gen. See nxt-gen brochure for details.




Visit the door designer to configure your perfect door!

Scan here





New Cottage Range/Stable Doors



Contemporary Door Styles

Contemporary City Range





^{**} Handed door set. All glass aligned to the **handle** side.

the **handle** side.



Colour Palette

Carefully curated in-house, our non-toxic, odourless, low emission and eco-friendly bespoke paint range offers something different.

Discover deeper, richer tones; classic and

delicate neutrals; and shades designed to

You can choose a colour for both inside and out, and they don't need to match.

Standard Range



Prestige Range



Light Grey



Duck Egg BS 16 C 33



Cream White



Turquoise Blue RAL 5018



Pebble Grey



Porcelain Blue BS 20 C 33



Honey Beige BS 08 B 17



Pale Green RAL 6021



Agate Grey



Distant Blue RAL 5023



Ruby Red **RAL 3003**



Leaf Green RAL 6002

Colours are only as accurate as the printing process

Due to the hand

staining and painting process, no colour

allows.



Grey



Ultramarine Blue RAL 5002





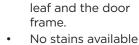
RAL 3020



Telemagenta RAL 4010



match can be guaranteed between the coloured door



on nxt gen.



Buckingham Grey

Basalt Grey

Slate Grey



Steel Blue

Black Brown

Purple Violet RAL 4007







RAL 1021



Immerse yourself...

Glass

Glass is just as an important decision for homeowners as the door design and colour. In fact, door design, colour and glass, is what makes your choice so personal as you can pick which glazing perfectly suits your taste and home.

Our decorative triple glazing encapsulates the design between two panes of clear glass, protecting it from dust and

weathering, it is also easier to keep clean and stays looking good for longer.

Our double-glazed Chatsworth and Wentworth options contain the design within the unit, again protecting it from the elements.

Both are laminated to add an extra layer of protection to your door.

Decorative Triple Glazed



Andorra



Aspen



Edwardian



Kara Glass with Zinc or Brass Caming. Blue/Grey - Zinc only.



Lunna



Monza





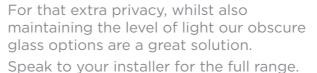
Sierra Trieste



Palma









Clear



Satin



Stipple

Please note; Clear, Satin, Stipple, Bark, Chatsworth and Wentworth are double glazed.

> Visit the door designer to configure your perfect door!

> > Scan here



Introducing the nxt-gen of composite doors

Symmetry and balance are very much key elements of the nxt-gen range. We want you to look at your door and feel it is perfect in every way.

Our exclusive Safeguard nxt-gen doors are available through your installer. Please enquire about our separate brochure.

Features and benefits;

- Unparalleled security
- Stunning flush finish aesthetics
 - Exceptional durability
 - Superb sound insulation

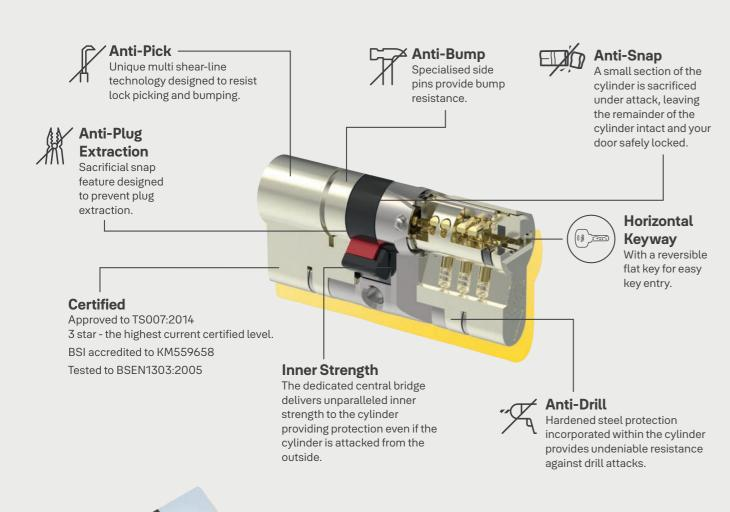






Yale Platinum 3 Star Cylinder.

Strong, versatile and secure this cylinder offers the ultimate home protection.



The Platinum 3 Star Cylinder is Yale's most secure lock yet. That's why they are offering £1000 guarantee if your cylinder snaps during the unlikely event of a break-in.



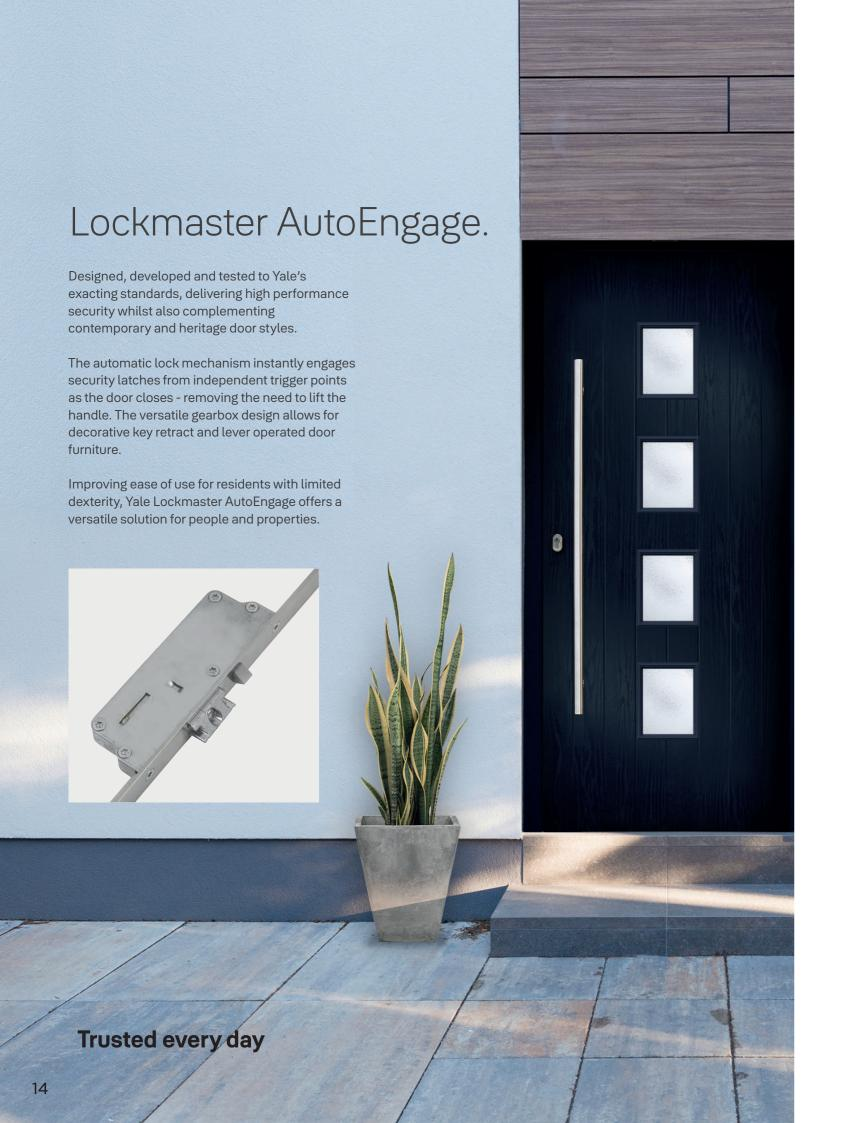


Lockmaster's signature hook designed with security in mind.



SensCheck™ compatible. Check the status of your home, anytime, anywhere.

12





The Lifetime Security Guarantee from Yale.

A lifetime security guarantee for door hardware, providing security solutions you can rely on.

All over the world, people are actively securing all they care about; their home, their family and their personal belongings with the name they trust the most, Yale.

Yale hardware is backed by a Lifetime Security Guarantee when installed on a certified PAS 24 door.

In the unexpected event of Yale's hardware failing during an attack Yale will pay*:



Up to £1,000 towards home insurance excess



Up to £1,000 towards repairs or replacements



£1,000 compensation



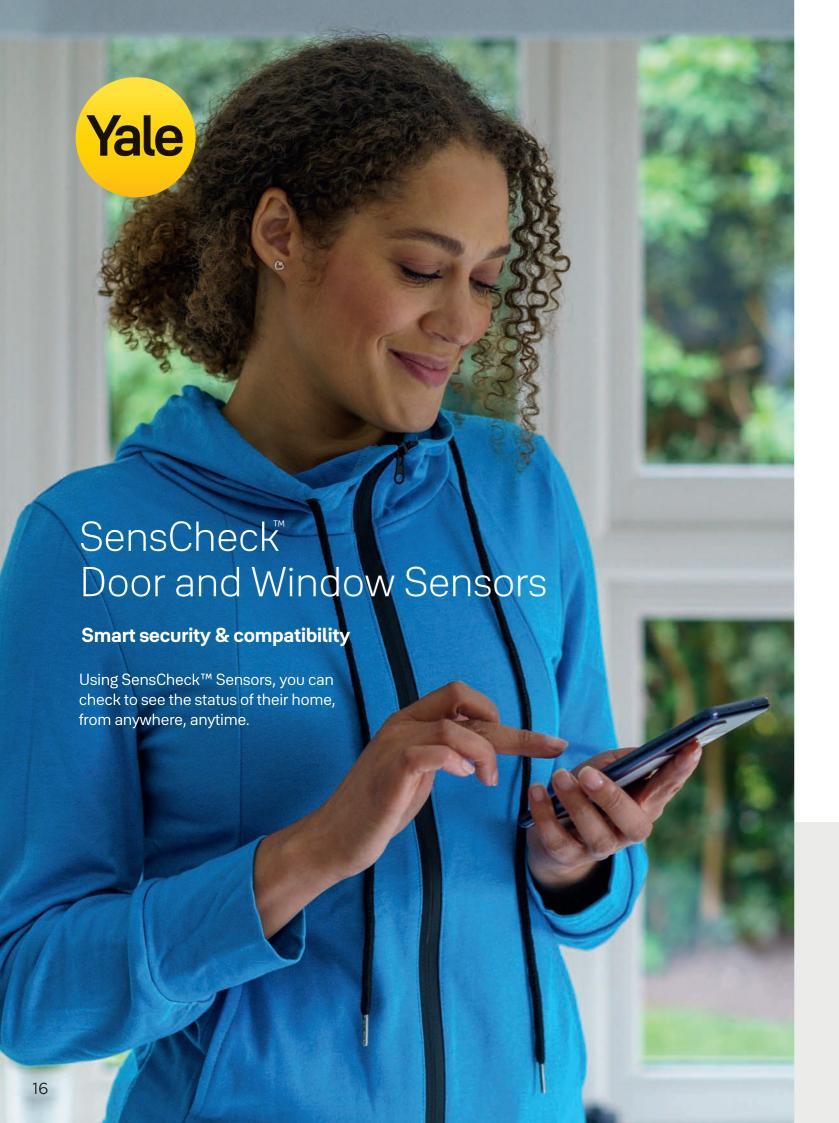
Up to £250 refund on call-out fees







*Terms and conditions apply.





? 3

Is my home safe and secure? Know the answer, at home or away with Yale SensCheck™ Door and Window Sensors.

Yale SensCheck™ Sensors put you in control of your home security.



Easy Set-up



Wireless smart connectivity



Geo-fencing security alerts



Real-time notifications of status changes



Choice of fully or part armed



Integrates with smart technology around your home

Monitoring the status of your doors and windows from anywhere at any time via the Yale Smart Living Home App. Receiving notifications and tamper alerts straight to your smartphone, or chime notifications when the status or your door or windows change.





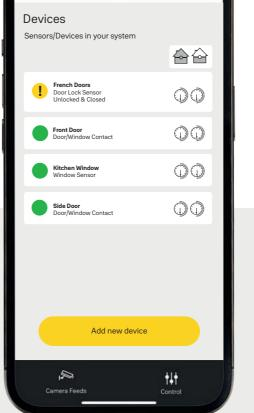








Scan the above QR code to see how SensCheck can enhance your home security.





Traditional

Introducing the perfect blend of security, style, and durability - our exquisite range of Traditional composite doors! Designed to enhance the aesthetic appeal of your home while providing unparalleled protection, our composite doors are the epitome of excellence.





NEW Cottage

New Cottage composite doors - crafted with precision and designed to enhance the charm of your home, these doors are a true masterpiece. Our composite doors are built to withstand the test of time, combining the natural beauty of

wood with the strength of modern materials. With a wide range of designs and finishes to choose from, you can customise your New Cottage composite door to match your unique style.







Contemporary RANGE

Introducing the perfect fusion of style, security, and durability – our flush grain contemporary composite doors! Elevate the entrance of your home with our exceptional range that effortlessly blends modern aesthetics



with cutting-edge technology. With an array of contemporary designs and a host of vibrant colours to choose from, our composite doors add a touch of sophistication and charm to any property.





Contemporary CITY RANGE

Introducing our extraordinary collection of Contemporary City composite doors. Our composite doors offer a modern city feel, ensuring unmatched security and insulation. With a wide range of

sleek and sophisticated designs to choose from, you can find the ideal door that perfectly complements your home's aesthetic.





Balmoral*

Main image: Balmoral door in Honey Beige with Wentworth glass.










Monza

Palma

Andorra Aspen























Scotia

Sierra



*Also available as nxt-gen, please see nxt-gen brochure for more information.



Popular Colours

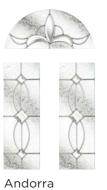



Leeds*

Main image: Leeds door in Light Grey with Palma glass.

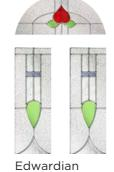




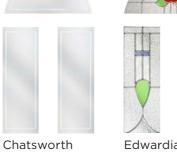







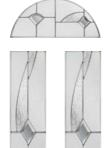


Aspen

















Scotia













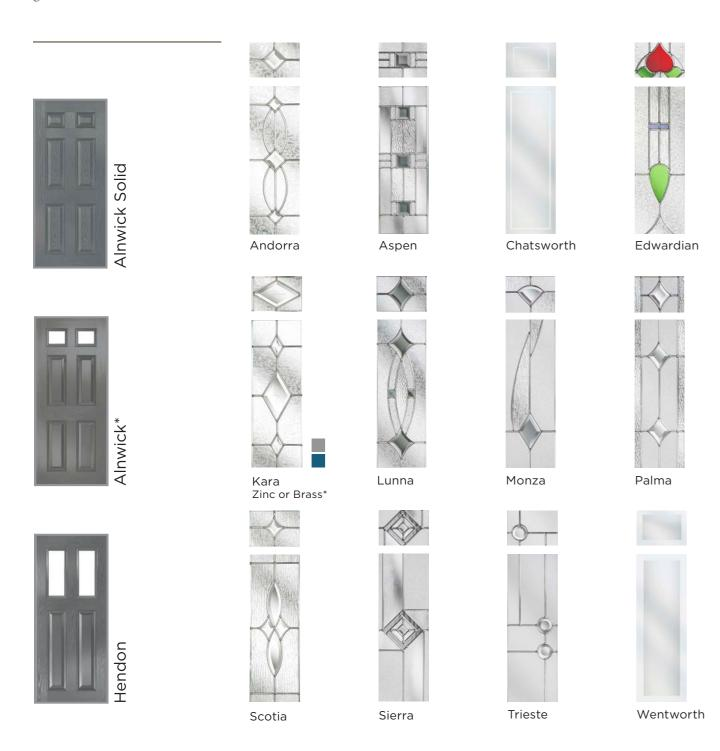
*Also available as nxt-gen, please see nxt-gen brochure for more information.





Bowes*

Main image: Bowes door in Distant Blue with Lunna glass.



Matching sidelights available for Bowes door.

*Also available as nxt-gen, please see nxt-gen brochure for more information.





25

Berkeley

Main image: Berkeley door in Pebble Grey with Edwardian glass.




The perfect solution for controlling light and privacy in your home.

Mini Blinds can be handed left or right and have a simple control mechanism to be raised or tilted with one hand. This system uses a magnetic tab rather than a traditional cord, so is completely safe for use around children. Enclosed within two panes of glass in the frame and is completely protected from damage and dust. A stylish finishing touch to any external door. Please note also available in the Conwy door.

Visit our door designer to configure your perfect door style...



safeguardproducts.co.uk



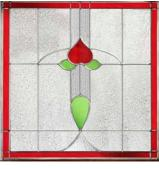
Turton

Main image: Turton door in Black with Kara glass.

50% more thermally

efficient than the

alternatives.



Edwardian



Kara Zinc




Mini Blind



Clear/Obscure





Kara Zinc



Monza



Palma




Popular Colours


Conwy*

Main image: Conwy door Buckingham Grey with Chatsworth glass.









Andorra

Aspen

Chatsworth

Edwardian



The perfect solution

for controlling light and privacy in your home. Mini Blinds can be handed left or right and have a simple control mechanism to be raised or tilted with one hand. This system uses a magnetic tab rather than a traditional cord, so is completely safe for use around children. Enclosed within two panes of glass in the frame completely protected from damage and dust. A stylish finishing touch to any external door. Please note only available











Zinc or Brass Caming*

Monza

Palma







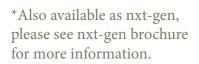


Scotia

Sierra

Trieste

Wentworth



in the Conwy and Berkeley

doors.




Popular Colours



Pembroke

Main image: Pembroke door in Premium Anthracite Grey with Monza glass.



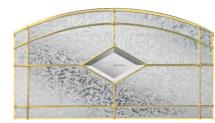
The Pembroke door is from our nxt-gen range. For more designs see our nxt-gen brochure.

Offering elegance and privacy, this period door design with its decorative glazed panel allows you to add the perfect finishing touch to your door. Available with a selection of locking options, hardware and decorative glass.





Aspen



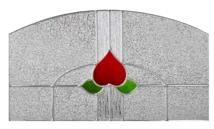
Kara Brass*




Palma



Wentworth




Edwardian



Monza



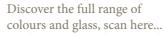
Chatsworth















Safeguard sidelights have been designed to perfectly replicate the adjacent door and give your home the wow factor when installed.

We have various obscure glass options available, please ask your installer for more information. Size restrictions apply.

New Cottage Range

Main image: Holly door in Telemagenta with Monza glass.



Ideal for a period property or a modern home wanting to inject some traditional styling.

Discover the full range of colours and glass at

Premium Anthracite Grey

Porcelain Blue



in Steel Blue with Kara Zinc glass



Kara Zinc or Brass Caming*



Scotia




Lunna



Sierra



Elder in Premium Chartwell with Edwardian glass



Zinc or Brass Caming*



32

Popular

New Cottage Range

Main image: Cedar door in Premium Anthracite Grey with Stipple glass.



Visit our door designer to configure your perfect door style...



safeguardproducts.co.uk



Popular Colours



Rowan door in Pale Green with Wentworth glass



Palma



Scotia



Cedar door in White with Trieste glass



Palma



Eclipse



Poplar

Poplar door in Premium Anthracite Grey with Trieste glass.






It is advisable to design handed doors online to ensure the correct door name is selected.



Popular Colours









Spruce

Spruce door in Buckingham Grey with Monza glass.





It is advisable to design handed doors online to ensure the correct door name is selected.



Popular Colours






Visit our door designer to configure your perfect door style...



safeguardproducts.co.uk



Maple

Main image: Basalt Grey with Palma glass.





It is advisable to design handed doors online to ensure the correct door name is selected.





Lunna

Trieste



Palma

Wentworth

Popular Colours







Andorra





Aspen



Chatsworth





Kara Zinc or Brass*






Sierra





Wentworth




Bloom



Ash

Main image: Premium Chartwell with Kara Grey glass.













Stable doors

Main image: Haydock door in Steel Blue with Andorra Glass.



Discover the full range of colours and glass, scan here...




A joy for pet owners - the lower door can remain closed to prevent your pet leaving or entering the property, while retaining all the associated benefits of an open door.







Haydock in Premium Anthracite Grey with Aspen glass



Lunna

Scotia



Monza

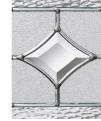


Epsom

Andorra



Lunna







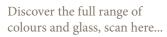
Sierra

Stable doors

Main image: Kempton door in Standard Red with Kara Grey glass.

Discover the full range of colours and glass.

*Mini Blind right hand mechanism only when viewed from the inside.





Constructed to provide stability, security, and weather protection.








Kempton in Premium Anthracite Grey with Palma glass

Edwardian



Lunna

















Contemporary Collection

Main image: Peil door in Leaf Green with Canvas glass.


Our Contemporary Collection doors come in a flush grain finish. Please see page 6 for full list of door names and designs available. Pages 32 - 39 of our New Cottage Range doors are all available as a Contemporary flush grain door, and can be designed online at safeguardproducts. co.uk/design-mydoor, or by scanning the QR code on page 45. Shown here are a selection of exclusive glass designs we can offer to make you stand out from the crowd.



Astley In Premium Anthracite Grey with Nevis glass



Somerton In Grey with Glacier glass (the curve of the glass will follow the handle)

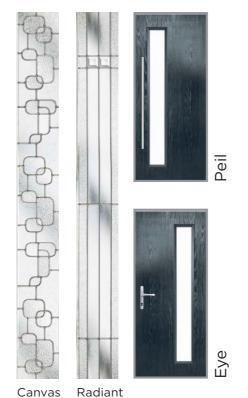




Exclusive glass designs!



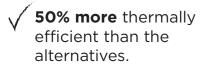
Wark In Buckingham Grey with Chatsworth glass



Discover the full range of colours and glass, scan here...

Contemporary City Collection

Our Contemporary City
Collection doors are an
eagerly anticipated addition
to our already popular
contemporary range. Six
on-trend solid grooved
styles that are sure to make
a statement on your home.





Porto In Green



Nice In Blue




Athens In Red



Dublin In Premium Chartwell















Contemporary City Collection

Main image: Hamburg door in Ultramarine Blue with Trieste glass.












In Honey Beige with Sierra glass





Helsinki In Duck Egg with Trieste glass













In Agate Grey with Radiant glass







Contemporary City Collection

Our Contemporary City Collection doors are an eagerly anticipated addition to our already popular contemporary range. These on-trend grooved styles will make a statement on your home.

Discover the full range of colours and glass, scan here...



Lisbon In White with Lunna glass



Vienna In Wine Red with Andorra glass



Geneva In Buckingham Grey with Trieste glass



Milan In Purple Violet with Radiant glass

Choose a different colour for the internal and external to completely bespoke your design.













Hardware

No door is complete without some stunning hardware to finish it off. Our hardware is manufactured to internationally recognised standards, so you can be sure that every product is perfect, from how the hardware feels in your hand through to its functionality and finish.







Classic

Classic design for the modern home. Not overly fussy or fancy, our classic range offers neat, timeless style to suit any type of home.







Surface Finishes



White





Gold











Black

Antique Black

Heritage

Complementary styling for any period home. Ideal for big oak doors, heritage buildings and old cottages. Available in Black only.









More than just matching

At Safeguard, we give the smallest details our full attention to ensure we deliver a perfect product on every door and window.

- Prohesion Testing - Accelerated real world testing; Salt spray, cooling, heating & respraying
- Hardex Finish - Invisible skin that creates unmatchable resilience
- Crafted Furniture - Engineered for enhanced strength and durability

Technical Guidance

Cleaning and Maintenance

Your Safeguard GRP composite door has been designed to be easy to maintain.

To keep your door clean, prolong the life of the surface finish and protect your warranty, we recommend you wash it regularly using warm soapy water (washing up liquid is ideal) and a soft, lint-free cloth. If you live in a coastal area, in a heavily industrialised area or near a main road, you may need to clean your door more frequently.

It is important that you DO NOT use any of the following on your door:

- Abrasive cleaners or scouring pads
- Any type of bleach or solvent (e.g. white spirit, methylated spirit, cellulose thinners, acetone or nail varnish remover)
- Any type of adhesives or tack for providing temporary protection or fixing of seasonal or other decorations etc
- High pressure or steam cleaners

Technical Figures

A Safeguard GRP composite door has a wealth of facts and figures that prove its quality. The door:

- Reduces outdoor noise by an average of 31dB
- Achieves Global Warming Potential (GWP) score of less than 5
- Achieves Ozone Depletion Potential (ODP) score of zero

Decorative Glass

Features and benefits:

- Decorative triple glazing
- Obscure double glazing
- The decorative centre pane is sealed within the unit therefore, it is protected from dust and weathering
- Easy to clean
- 6.8mm glass laminated as standard
- 50mm units available for 70mm doors
- Glass patterns may vary
- Slight bubbles, lines and surface imperfections are all characteristics of glass. They are not to be considered as defects as they add character to decorative glass

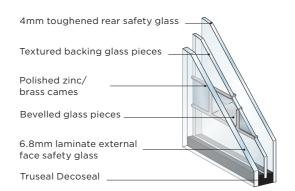


Diagram represents a typical make up of our triple glazed glass. Please contact us for further info





Safe GUARD COMPOSITE DOORS

nxt-gen patent approved. Door and glass colours shown in this brochure should be used for guidance only as the limitations in photographic and printing processes may mean that colours of products vary from those illustrated. All doors are provided with white internal skins. Bespoke coloured doors can be painted on one or both sides. All information in this publication is provided for guidance only and is given in good faith. Distinction Doors reserve the right to alter specifications without prior notice. Reproduction of this brochure in whole or part is strictly forbidden without prior written consent. All images are for illustration purposes only. Published by Distinction Doors 2023 VO4.

Copyright © Distinction Doors 2023.







Our pedigree for high quality composite doors is unparalleled and we've now raised the bar even further - welcome to Safeguard nxt-gen, the latest in composite door technology.

It's called Safeguard nxt-gen for good reason, as it combines

symmetry and balance with enhanced security and weather proofing features to give you and your home a beautifully sleek and exceptionally secure entrance door. It's our next generation of composite doors...welcome to the future.

CONTENTS

05 Safeguard nxt-gen

06 Colour

08 Hardware

10 Ultion

12 Beeston

14 Tiverton

16 Corby

18 Bristol

22 Linstock

23 Frodsham

24 Pembroke

26 Technical

27 Maintenance & Construction



Introducing Safeguard nxt-gen

WHY CHOOSE A SAFEGUARD NXT-GEN DOOR?



Unparalleled Security

Thanks to its rigid polymer subframe, high density CFC-free polyurethane foam core, high impact resistant GRP skin and high quality multi-point locks.



Exceptional Durability


High impact resistant glass reinforced polyester (GRP) skin will maintain its pristine appearance in the face of everyday knocks and scratches and beyond.





Stunning Aesthetics

Symmetry and balance are very much key elements as we want you to look at your door and feel it is perfect in every way. The woodgrain finish was developed from oak tree grain, creating a beautifully authentic appearance.





Superb Sound Insulation

Weighted noise reduction of 31 decibels. It means you can be sure your new door will keep outside noise to a minimum, helping to make your home the haven you want it to be.



Low Maintenance

Everything about our GRP composite doors are designed to be easy to maintain, including the triple glazed options insulated glass unit which encapsulates the delicate decorative glazing between two panes of clear glass, protecting it and making it easy to keep clean.



Excellent Weatherproofing

Water resistant polymer composite rails that protect its core. This means it won't suffer from water absorption which can lead to skin de-lamination and cause functional problems that lesser products have. Your door will keep the weather at bay and stay looking good for longer.

4 5





Colour Range

Standard options







Light Grey



Duck Egg BS 16 C 33



Cream White



Turquoise Blue RAL 5018



Pebble Grey



Porcelain Blue BS 20 C 33



Honey Beige BS 08 B 17



Pale Green RAL 6021

Leaf Green

RAL 6002

Colours are only as accurate as the printing process

Due to the painting

process, no colour

match can be guaranteed between the coloured door leaf and the door

allows.

frame.



Agate Grey

Grey



Distant Blue RAL 5023

Ultramarine Blue

RAL 5002









Traffic Red



RAL 3020







Telemagenta RAL 4010



Pembroke available in white and bespoke colours only.



Buckingham Grey

Basalt Grey



Steel Blue

Black Brown



Wine Red





RAL 4007



RAL 1021

Purple Violet Slate Grey Colza Yellow

6

Hardware

No door is complete without some stunning hardware to finish it off. Our hardware is manufactured to internationally recognised standards, so you can be sure that every product is perfect, from how the hardware feels in your hand through to its functionality and finish.







We don't compromise on quality - each piece of hardware is engineered for enhanced strength and durability, whatever your style preference.



















Hardex Graphite



Hardex

Gold

Hardex Black



Antique Black



Classic

Classic design for the modern home. Not overly fussy or fancy, our classic range offers neat, timeless style to suit any type of home.



Heritage

Complementary styling for any period home. Ideal for heritage buildings and old cottages. Available in Black only.









More than just Matching

At SafeGuard, we give the smallest details our full attention to ensure we deliver a perfect product on every door and window.

- Prohesion Testing -Accelerated real world testing; Salt spray, cooling, heating & respraying
- Hardex Finish Invisible skin that creates unmatchable resilience
- Crafted Furniture -Engineered for enhanced strength and durability

ULTION STAYS LOCKED

When the Ultion lock detects an attack, it goes into

A hidden attack lock secures the mechanism

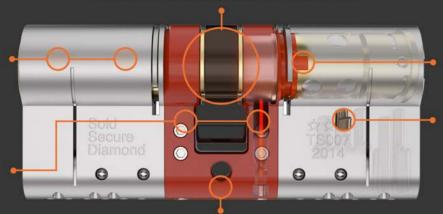
Double

Anti-Snap protection

The intruder needs to snap Ultion twice before he see's the core.

Attack locks

Lock still works from inside after an attack



2 Part

Plug design With molybdenum stronger for longer.

Drill Defences 8 hardened steel rods and 2 plates in both ends.

Denser than iron

The molybdenum core that houses the attack pins.



Protects for longer The close keyway wipes debris

off the key to stop jamming

Sold Secure Diamond



We'll pay you

If an intruder burgles your home by snapping Ultion, we'll pay you £1000

ACTIVATE FOR FREE www.ultion.co.uk

Prevent keys being copied without your permission

> ULTION **KEY CONTROL**

BURGLAR-PROOF YOUR DOORS

of intruders go through the door





get through the door by forcing the lock



How locks are **forced**

are snapped

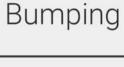


Lock Drilling



Lock Snapping

Lock 9/10 of forced locks





Lock Picking



Every body approves.



Approved by locksmiths

Few locks survive the test designed with the Master Locksmith Association and carried out by locksmiths.





Approved by the Police

The official UK Police flagship initiative combining the principles of 'designing out crime' with physical security.





Approved by **British Standards**

Kitemark is the standard of excellence recognised around the world. Ultion is accredited with the highest 3 star rating.



Beeston See page 6 & 7 for door colour This classic design can be given a modern twist by combining it with contemporary glass to make an inviting entrance door.

Style: Beeston | Colour: Anthracite Grey | Glass: Lunna



Andorra Zinc & Brass Door colour: Chartwell



AspenDoor colour: Black



Door colour: Anthracite Grey




Kara Zinc & Brass

Door colour: Porcelain

Blue



Lunna
Door colour: Purple Violet



Monza
Door colour: Cream White



Palma
Door colour: Light Grey



Savana Door colour: Black



Scotia Zinc & Brass Door colour: Green



SierraDoor colour: Ruby Red



TriesteDoor colour: Blue



Door colour: Light Grey

Tiverton Featuring a Half Moon glazed panel, this traditional design provides the perfect balance of style and privacy for your home.

Style: Tiverton | Colour: Chartwell | Glass: Monza



Andorra Zinc & Brass Door colour: Anthracite Grey



Aspen Door colour: Black



Edwardian Door colour: Chartwell



Kara Zinc & Brass Door colour: Buckingham Grey



Lunna Door colour: Cream White



Door colour: Green



Palma Door colour: Blue



Savana Door colour: Colza Yellow



Scotia Zinc & Brass Door colour: Purple Violet



Sierra Door colour: Red



Trieste Door colour: Grey



Valentia Door colour: Steel Blue


Corby See page 6 & 7 for door colour This popular design incorporates two glass panels which you can combine with a classic or contemporary glass design to make a stunning door for your home.

16

Style: Corby | Colour: Anthracite Grey | Glass: Kara Brass



Andorra Zinc & Brass Door colour: Purple Violet



AspenDoor colour: Cream White




EdwardianDoor colour: Green



Kara Zinc & Brass Door colour: Red



LunnaDoor colour: Anthracite Grey



Monza
Door colour: Chartwell



Palma Door colour: Black



Door colour: Telemagenta



Scotia Zinc & Brass Door colour: Leaf Green



Sierra
Door colour: Honey Beige



Door colour: Anthracite Grey



Door colour: Ultramarine Blue



18


Style: Bristol | Colour: Purple Violet | Glass: Edwardian



Andorra Zinc & Brass Door colour: Distant Blue



Aspen
Door colour: Red



Edwardian
Door colour: Chartwell



Kara Zinc & Brass
Door colour: Wine Red



LunnaDoor colour: Green



Door colour: Turquoise Blue



Palma Door colour: Blue



Savana Door colour: Duck Egg



Scotia Zinc & Brass Door colour: White



SierraDoor colour: Black



Trieste
Door colour: Light Grey



ValentiaDoor colour: Anthracite Grey

Linstock See page 6 & 7 for door colour options! Teamed with a traditional or modern glass, this timeless door design adds a touch of style and sophistication to your home.

Style: Linstock | Colour: Pale Green | Glass: Kara



Andorra Zinc & Brass Door colour: Red



AspenDoor colour: White




Door colour: Anthracite Grey



Kara Zinc & Brass Door colour: Green



LunnaDoor colour: Purple Violet



MonzaDoor colour: Buckingham
Grey



Palma
Door colour: Distant Blue



Savana Door colour: Black



Scotia Zinc & Brass Door colour: Green



Sierra
Door colour: Steel Blue



Trieste

Door colour: Chartwell



Door colour: Wine Red

Frodsham Offering elegance and privacy, this classic design with its decorative glazed panels allows you to add the perfect finishing touch to your door.

22

Style: Frodsham | Colour: Agate Grey | Glass: Palma



Andorra Zinc & Brass Door colour: Purple Violet



Aspen
Door colour: Red



EdwardianDoor colour: Pebble Grey



Kara Zinc & Brass Door colour: White



Lunna Door colour: Green



MonzaDoor colour: Anthracite Grey



Palma
Door colour: Black




Savana Door colour: Light Grey



Scotia Zinc & Brass Door colour: Colza Yellow



Sierra
Door colour: Chartwell



TriesteDoor colour: White



Valentia Door colour: Ultramarine Blue



Style: Pembroke | Colour: White | Glass: Kara Brass

Glass Designs



Aspen Door colour: Duck Egg



Edwardian Door colour: Buckingham Grey



Kara (brass only) Door colour: Ruby Red

colours only.

Pembroke available in white and bespoke



Monza Door colour: Black



Palma Door colour: White



Visit our door designer to configure your perfect door style...

safeguardproducts.co.uk/design-my-door



25 24



Technical Figures

A SafeGuard GRP composite door has a wealth of facts and figures that prove its quality. The door:

- Reduces outdoor noise by an average of 31dB
- Achieves Global Warming Potential (GWP) score of less than 5
- Achieves Ozone Depletion Potential (ODP) score of zero
- The door leaf and glazing system are major components when part of a door set and have a proven ability to achieve PAS24:2016, industry's enhanced security standard, a prerequisite in attaining certification to Secured by Design a police initiative to protect against unlawful intrusion

Everything about a SafeGuard GRP composite door has been designed to enhance your home for vears to come.



Care and Maintenance

To keep your door clean, prolong the life of the surface finish and protect your warranty, we recommend you wash it regularly using warm soapy water (washing up liquid is ideal) and a soft, lint-free cloth. If you live in a coastal area, in a heavily industrialised area or near a main road, you may need to clean your door more frequently.

It is important that you DO NOT use any of the following on your door:

- Abrasive cleaners or scouring pads
- Any type of bleach or solvent (e.g. white spirit, methylated spirit, cellulose thinners, acetone or nail varnish remover)
- Any type of adhesives or tack for providing temporary protection or fixing of seasonal or other decorations etc.
- High pressure or steam cleaners

Door Construction

Every SafeGuard GRP composite door is manufactured to the highest of standards to ensure it is strong, durable and secure. We have sold over four million doors to date, evidence of the quality and exacting specification we demand.

The door has a perimeter sub-frame of a solid, water-resistant polymer material, which is reinforced with Laminated Veneered Lumber (LVL). A thermoset GRP skin is bonded to this sub-frame and the core of the door is then filled with high density, 100% CFC-free polyurethane foam. Water resistant polymer composite rails protect the core from damage or water absorption and the high impact resistant thermoset GRP skin keeps your door looking great for longer!

The door's core is what makes it so thermally efficient and so good at reducing sound. In fact, it is the most thermally efficient door on the market, increasing your home's energy efficiency and saving you money on your energy bills.

26 27



While every effort is made to ensure the accuracy of the examples represented in this brochure, due to the limitations of the photographic and printing processes colour illustrations should be used as a guide only. Frame and slab colour match cannot be guaranteed. Due to a continuous development programme Safeguard products reserve the right to alter specifications without prior notice. All specifications are correct at the time of going to print.

Published by Safeguard products / nxt-gen brochure Version 1, January 2023.

DISTINCTION DOORS